

The Knowledge Hub
Universities

IT Department

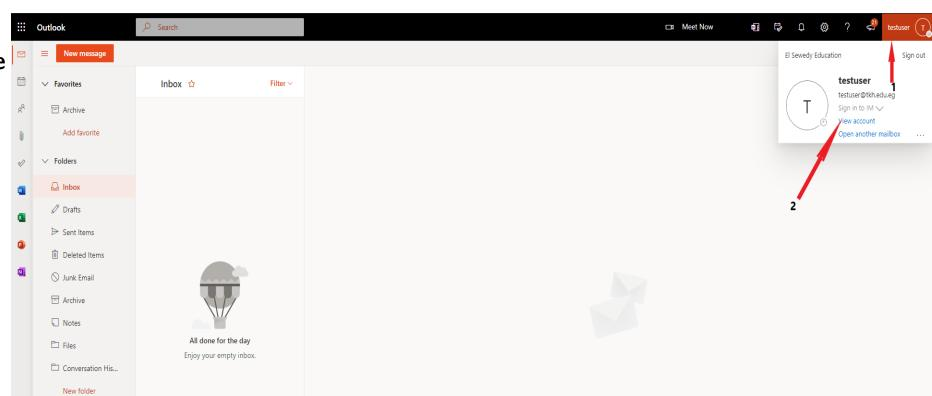
How to change your password



Using Web Browser

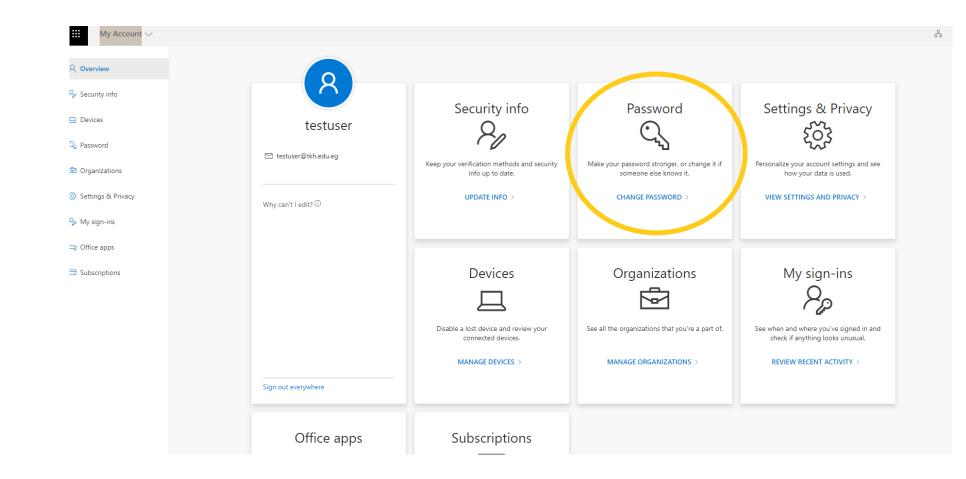
1) Click on your account Name

2) Click on View account



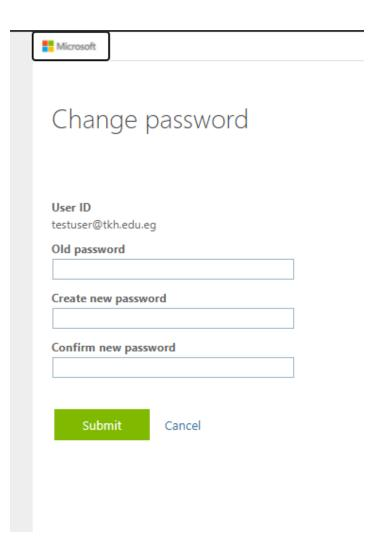


3) Click on change Password





4) Type your old password then the new one





Guidelines

The following are general recommendations for creating a Strong Password:

A Strong Password should -

- Be at least 8 characters in length
- Contain both upper and lowercase alphabetic characters (e.g. A-Z, a-z)
- Have at least one numerical character (e.g. 0-9)
- Have at least one special character (e.g. \sim !@#\$\%^&*()_-+=)

A Strong Password should not -

- Spell a word or series of words that can be found in a standard dictionary
- Spell a word with a number added to the beginning and the end
- Be based on any personal information such as user id, family name, pet, birthday, etc.

The following are several recommendations for maintaining a Strong Password:

- Do not share your password with anyone for any reason
- Change your password upon indication of compromise
- Consider using a passphrase instead of a password
- Do not write your password down or store it in an insecure manner
- Avoid reusing a password
- Avoid using the same password for multiple accounts
- Do not use automatic logon functionality

Additional Information

Thank You





